The Medicare Prescription Payment Plan (M3P) Analyzing Monthly Out-of-Pocket (OOP) Costs

- Starting in 2025, the Medicare prescription drug program (Medicare Part D) has a \$2,000 OOP cap and beneficiaries can spread their OOP costs over the course of the year by being billed by their insurance company rather than at the point of sale (POS) (usually pharmacy counter)
- This program is called the Medicare Prescription Payment Plan (M3P) or, as some people used to call it, smoothing
- Medicare recommends a \$600, single prescription POS threshold to identify enrollees likely to benefit
- Calculating Monthly OOP Max

First Month Maximum Cap =

Annual OOP Threshold – Incurred Costs of the Participant
Number of Months Remaining in the Plan Year

Subsequent Month Maximum Cap =

Sum of Remaining OOP Costs Not Yet Billed to Participant + Additional OOP Costs Incurred by the Participant

Number of Months Remaining in the Plan Year

Takeaways

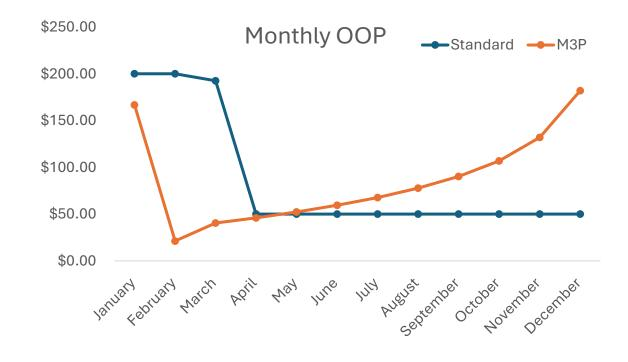
- While anyone can use the program, \$600 threshold makes some sense because that is where beneficiaries may hit \$2,000 cap if they have monthly high expenses
- Beneficiaries that have drug costs over \$6,230 in January would automatically hit that \$2,000 cap and have \$166.67/month
 in even spread-out drug costs

Note: Following analysis assumes standard benefit design of \$590, 25% cost-sharing

Example: \$200/month prescription

Total OOP: \$1,043

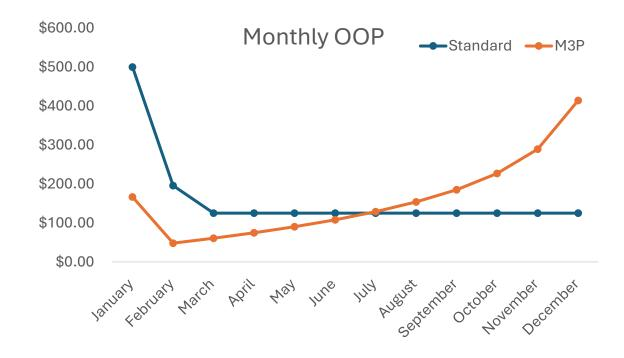
Monthly Patient Out-of-Pocket (OOP)				
	Without M3P	With M3P		
January	\$200.00	\$166.67		
February	\$200.00	\$21.21		
March	\$192.50	\$40.46		
April	\$50.00	\$46.02		
May	\$50.00	\$52.27		
June	\$50.00	\$59.41		
July	\$50.00	\$67.74		
August	\$50.00	\$77.74		
September	\$50.00	\$90.24		
October	\$50.00	\$106.91		
November	\$50.00	\$131.91		
December	\$50.00	\$181.91		



Example: \$500/month prescription

Total OOP: \$1,943

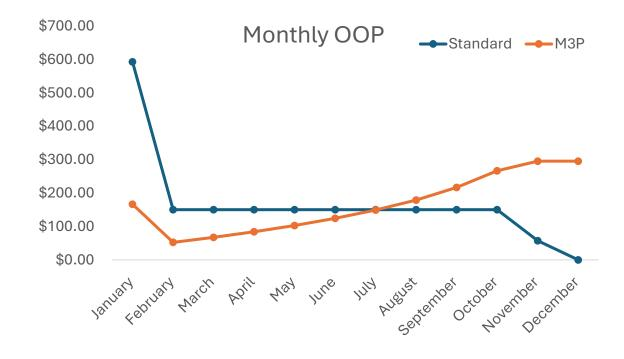
Monthly Patient Out-of-Pocket (OOP)			
	Without M3P	With M3P	
January	\$500.00	\$166.67	
February	\$195.50	\$48.08	
March	\$125.00	\$60.58	
April	\$125.00	\$74.46	
May	\$125.00	\$90.09	
June	\$125.00	\$107.95	
July	\$125.00	\$128.78	
August	\$125.00	\$153.78	
September	\$125.00	\$185.03	
October	\$125.00	\$226.70	
November	\$125.00	\$289.20	
December	\$125.00	\$414.20	



Example: \$600/month prescription

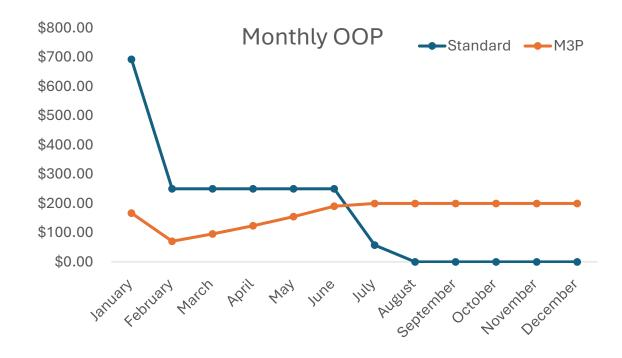
Total OOP: \$2,000

Monthly Patient Out-of-Pocket (OOP)			
	Without M3P	With M3P	
January	\$592.50	\$166.67	
February	\$150.00	\$52.35	
March	\$150.00	\$67.35	
April	\$150.00	\$84.02	
May	\$150.00	\$102.77	
June	\$150.00	\$124.19	
July	\$150.00	\$149.19	
August	\$150.00	\$179.19	
September	\$150.00	\$216.69	
October	\$150.00	\$266.69	
November	\$57.50	\$295.44	
December	\$0.00	\$295.44	



Example: \$1,000/month prescription Total OOP: \$2,000

Monthly Patient Out-of-Pocket (OOP)			
	Without M3P	With M3P	
January	\$692.50	\$166.67	
February	\$250.00	\$70.53	
March	\$250.00	\$95.53	
April	\$250.00	\$123.31	
May	\$250.00	\$154.56	
June	\$250.00	\$190.27	
July	\$57.50	\$199.86	
August	\$0.00	\$199.86	
September	\$0.00	\$199.86	
October	\$0.00	\$199.86	
November	\$0.00	\$199.86	
December	\$0.00	\$199.86	



Example: Any drug over ~\$6,230/month Total OOP: \$2,000

Monthly Patient Out-of-Pocket (OOP)			
	Without M3P	With M3P	
January	\$2,000	\$166.67	
February	\$0.00	\$166.67	
March	\$0.00	\$166.67	
April	\$0.00	\$166.67	
May	\$0.00	\$166.67	
June	\$0.00	\$166.67	
July	\$0.00	\$166.67	
August	\$0.00	\$166.67	
September	\$0.00	\$166.67	
October	\$0.00	\$166.67	
November	\$0.00	\$166.67	
December	\$0.00	\$166.67	

